

# Folding Arm **Barrier Gate**

## Model: BR600T 90 series

BR600T\_90 support 90° folding arm to accommodate low height ceiling such as basement parking and multi level parking. BR600T\_90 design is optimized to be highly affordable for commercial, residential and industrial application.

MAG intelligent barrier uses digital electronic motor counter to ensure that the arm opens and closes perfectly EVERY TIME. Built in optical sensor as redundant safety ensures arm never fail. Electronic parts is not subject to wear & tear and therefore is safer and maintainance free

# **Premium** automation

rotation ratio technology to achieve high speed opening. This reduces mechanical wear and effectively eliminates any maintenance servicing on the motor.



### 2 DUAL SPRING PULL (DSP)

**DSP** Dual Spring mechanism to achieve two times smoother arm motion. Combination of different tension force reduced vibration as the arm stop. Well balanced arm weight reduces the possibility of broken spring thus reducing down time.



### 3 DUAL DETECTION SAFETY (DDS)

DDS uses dual sensor achieve double safety. Innovative design monitors current spike and motor rotation simultaneously to auto-reverse arm if blocked by obstacle. This is a important safety feature to prevent further damage in the event when arm hit car or pedestrian.



### 4 FULL SPARE PART LOCALLY

No more waiting 1 or 2 months to import parts from oversea. All orriginal spare parts and repairing services are available from us locally that can make your barrier gate up and running in shortest time possible.

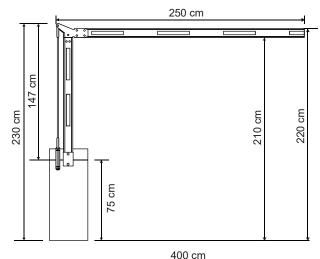


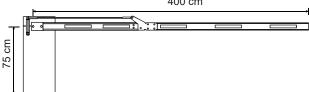


### **TECHNICAL SPECIFICATION:**

Description	Parameters
Mechanical temperature	- 40° to 75C
Electrical temperature	-10° to 75C
Power supply input	220V ± 10% AC, 50 / 60Hz
Power consumption	80 watt
Relative humidity	< 90%
Opening speed	1.8,3 second
Internal lubrication	Grease

### **DIMENSION:**





### **ORDERING INFO:**

Model No	Description
BR618TR_90	Arm on Right Side
BR618TL_90	Arm on Left Side
BR630TR_90	Arm on Right Side
BR630TL_90	Arm on Left Side

### Feature

### **ARM SWING OUT**

Arm will swing out when hit directly by vehicle (only BR618T & BR628T) to avoid further damage on the vehicle.



### **EASY MANUAL RELEASE**

MAG manual release clutch can be conveniently unlocked to manually open or close the arm without removing the whole top cover or body housing.



### **ARM AUTO REVERSE**

Built in smart collision detection technology allows arm to auto reverse when hit with an obstacle during closing to prevent further scratches & dents on the vehicle.



### MAINTENANCE FREE AC MOTOR

AC motor is strong and powerful, can easily lift up even with additional signage installed on to the barrier arm. AC motor is maintenance free, as there is no carbon in the AC motor.




### **IMPROVED AIR VENTILATION**

New fan design blow from top instead from sideways. This allowed cool air enter from top and exit from bottom to achieve more efficient cooling thus enabling BR600T series to support higher flow of traffic.



### **IMPROVED NLSV2 DESIGN**

NLS V2 is using magnet sensor instead of optical sensor. Optical sensor is subjected to interference from ambient light level. New NLS design removed all blind spot area to achieve perfect opening and closing consistently.



### **ACCESSORIES:**







Push Button



Authorized dealer